DEWD I.V. for the 80- meters

The publications devoted to memory UR0GT.

By: Nikolay Kudryavchenko, UR0GT

The model of the DEWD IV antenna (file Broadband IV 80m. maa) in the free space may be loaded: http://www.antentop.org/011/dewd_iv_011.htm

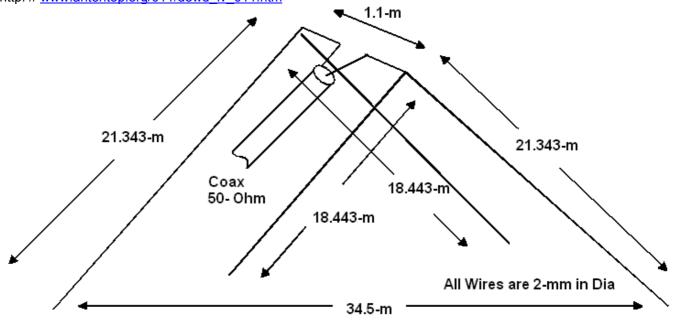


Figure 1 DEWD IV for the 80- meters

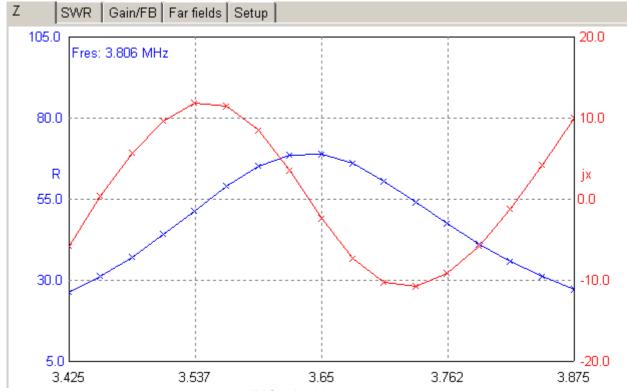


Figure 2 Z of the DEWD IV for the 80- meters (placed in the free space)



Figure 3 SWR of the DEWD IV for the 80- meters (placed in the free space)

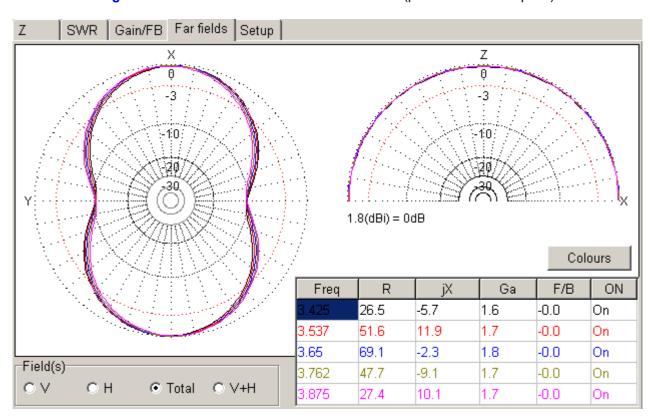


Figure 4 DD of the DEWD IV for the 80- meters (placed in the free space)

The antenna may be optimized. At optimization it needs to get the same curves of R and X (like for antenna from Figure 1) that are shown at Figure 2.

The antenna has three resonance (where X=0) at its bandpass. Interval between the resonance frequencies grows (and R grows) when the difference between "short" and "long" wires is grows up.

ANTENTOP- 01- 2009, # 011

DEWD I.V. for the 80- meters

X-curve goes up (down) at increasing (decreasing) the width of the antenna. The model of the optimized DEWD IV antenna (file

Broadband IV 80m.1. maa) in the free space may be loaded

http://www.antentop.org/011/dewd_iv_011.htm

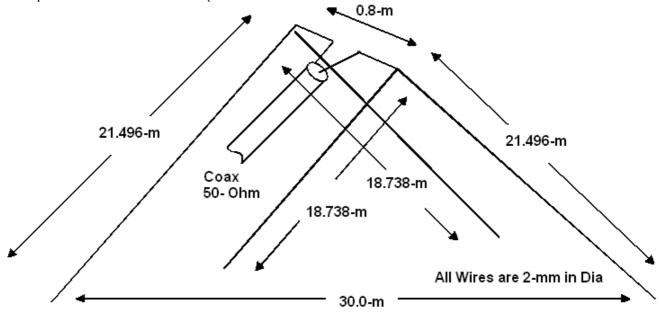


Figure 5 Optimized DEWD IV for the 80- meters

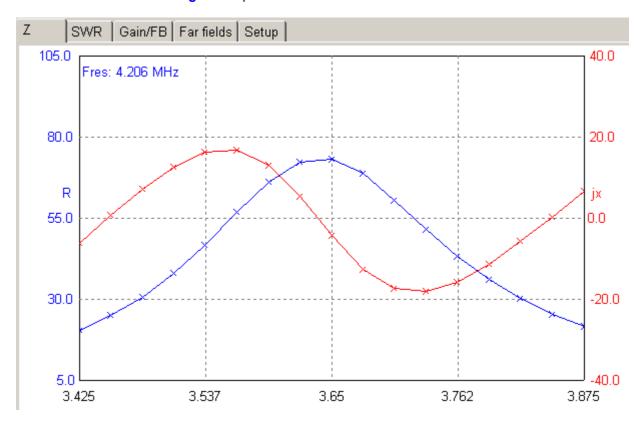


Figure 6 Z of the optimized DEWD IV for the 80- meters (placed in the free space)



www.cgham.ru

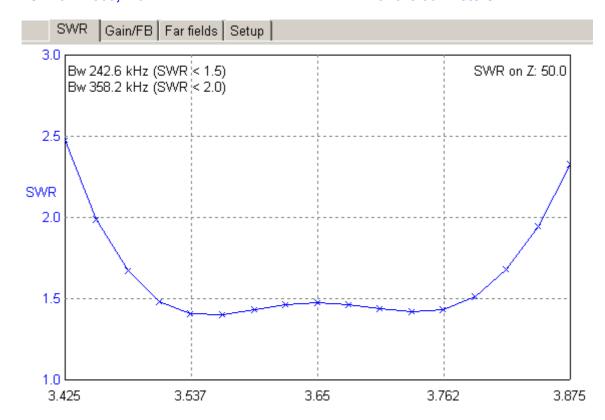


Figure 7 SWR of the optimized DEWD IV for the 80- meters (placed in the free space)

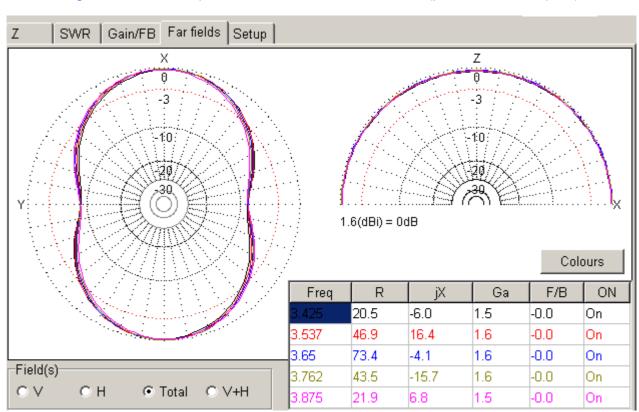


Figure 8 DD of the optimized DEWD IV for the 80- meters (placed in the free space)

73, Nikolay

Credit Line: Forum from: www.cqham.ru